CONTROLLERS

# **CONTROLLER SERIES CRD100**

ESBE series CRD100 is a combined weather compensating and indoor sensor based controller with an advanced adaptation to make it really simple for the user who only need to decide the indoor temperature.



### **OPERATION**

The ESBE series CRD100 is designed to provide a high level of comfort and at the same time save energy for the house owner, this is accomplished by using the input from both the outdoor- as well as the indoor sensor. The controller include an advanced adaptation that will build the ideal characteristic heating curve for the specific building so that the user only need to decide one thing, the required indoor temperature.

The controller consist of three parts, the actuator unit, the room display unit and the outdoor sensor.

- Room display unit in modern design, which contains the indoor temperature sensor and in which all settings, such as day to day climate adjustments as well as the internal day and weekly program, are set.
- The actuator unit is connected to the room display unit by wireless radio connection for easy installation. To provide the best comfort, the room display should be placed in a central open area in the house, out of direct sunlight.
- Outdoor sensor with 20 m cable. The sensor shall be mounted on the north side of the building under the eaves in order to protect the sensor from direct sunlight and rain.

With the inbuilt timer, with day and week program, there are possibilities to have day and night settings with an alternative temperature for even further energy savings. The alternative temperature can also be activated by an external equipment, for example the ESBE GSM-module CRB915. With this equipment the target temperature can be changed easily from a cell phone.

## MOUNTING

Power supply by 230 V AC adapter (complete with transformer, cable and wall socket plug).

Flow pipe sensor comes with 1.5m cable included (longer cable available as accessory). The sensor must be carefully insulated from ambient temperature.

Thanks to the special interface between the controller series CRD100 and the ESBE series VRG, VRH and VRB, the unit as a whole has a unique stability and precision when regulating. The controller series CRD100 is also easily mounted in ESBE valves MG, G, F and BIV.

## **OPTIONAL EQUIPMENT**

Art. No.	
17053100	CRA911 Flow pipe sensor, 5m cable
17055900	CRB915 GSM-module

### **SUITABLE MIXING VALVES**

- Series VRG100
- Series VRG200
- Series VRG300
- Series VRH100
- Series VRB100
- Series MG\*
- Series G
- Series F ≤ DN50
- Series BIV
- Series T and TM
- Series H and HG
- \* Not 5MG

#### **ADAPTOR KITS**

Required adaptor kits for easily fitting onto an ESBE rotary mixing valve is supplied with each actuator. Adaptor kits can also be ordered separately.

Art. No.

16000500 (= supplied with actuator) \_\_

ESBE valve series VRG, VRH, VRB,

G, MG, F, BIV, T, TM, H, HG

Adaptor kits for other mixing valves are available as follows: Art. No. 16000600 \_ Meibes 16000700 Watts 16000800\_\_\_\_\_ Honeywell Corona 16000900 16001000

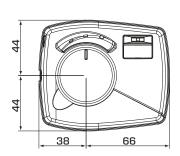
Ambient tempera	ature:	max. +55°C			
		min5°C			
Sensors:	Temperature	sensor type NTC			
Temperature ran	0				
	Flow pipe sensor	+5 to +95°C			
	Room sensor	+5 to +30°C			
	Outdoor sensor	50 to +70°C			
Enclosure rating	- Actuator unit:	IP41			
	- Room display unit:				
Protection class:		II			
Power supply - Actuator unit:230 ± 10% VAC, 50					
- R	oom display unit - wireless:	2x 1.5 V LR6/AA			
Power consumption - 230 V AC: 10					
Battery endurance, wireless room display unit: 1 yea					
Torque:		6 Nm			
Running time at I	max. speed:	30s			
ErP Temperature	e controls class:	VII			
Energy efficiency contribution: 3.5					
Radio frequency CRD120:868MI					
	ITU region 1 approved acc.	to EN 300220-2			

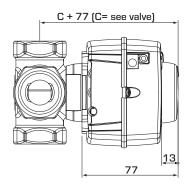


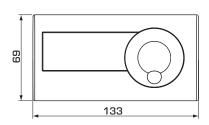


# CONTROLLERS

# **CONTROLLER** SERIES CRD100









Installation dimensions for Controller Series CRD100 with ESBE VRG100, VRG200, VRG300;VRH100 and VRB100 mixing valves

Installation dimensions for Room display units

# **SERIES CRD100**

Art. No.	Reference	Voltage [V AC]	Torque [Nm]	Room display unit	Weight [kg]	Note	Replaces
12682200	CRD122	230	30 6	Wireless	1.2		
12682500	CRD125				1.2	Transformer with UK plug	

## **INSTALLATION EXAMPLES**

